RESEARCH ARTICLE



Open Access

Hand Grip Strength: age and gender stratified normative data in a population-based study

Nicola M Massy-Westropp^{1*†}, Tiffany K Gill^{2,3†}, Anne W Taylor^{2,3†}, Richard W Bohannon^{4†} and Catherine L Hill^{5,6†}

Abstract

Background: The North West Adelaide Health Study is a representative longitudinal cohort study of people originally aged 18 years and over. The aim of this study was to describe normative data for hand grip strength in a community-based Australian population. Secondary aims were to investigate the relationship between body mass index (BMI) and hand grip strength, and to compare Australian data with international hand grip strength norms.

Methods: The sample was randomly selected and recruited by telephone interview. Overall, 3 206 (81% of those recruited) participants returned to the clinic during the second stage (2004-2006) which specifically focused on the collection of information relating to musculoskeletal conditions.

Results: Following the exclusion of 435 participants who had hand pain and/or arthritis, 1366 men and 1312 women participants provided hand grip strength measurement. The study population was relatively young, with 41.5% under 40 years; and their mean BMI was 28.1 kg/m² (SD 5.5). Higher hand grip strength was weakly related to higher BMI in adults under the age of 30 and over the age of 70, but inversely related to higher BMI between these ages. Australian norms from this sample had amongst the lowest of the hand grip strength of the internationally published norms, except those from underweight populations.

Conclusions: This population demonstrated higher BMI and lower grip strength in younger participants than much of the international published, population data. A complete exploration of the relationship between BMI and hand grip strength was not fully explored as there were very few participants with BMI in the underweight range. The age and gender grip strength values are lower in younger adults than those reported in international literature.

Background

Hand grip strength can be quantified by measuring the amount of static force that the hand can squeeze around a dynamometer. The force has most commonly been measured in kilograms and pounds, but also in millilitres of mercury and in Newtons.

Hand grip strength is a reliable measurement when standardised methods and calibrated equipment are used, even when there are different assessors [1] or different brands of dynamometers [2].There are different methods of positioning patients during measurement, and for calculating their grip strength from repeated measures, so the American Society for Surgery of the Hand and the American Society of Hand Therapists [3] have standardized positioning, instruction and calculation of grip strength.

Published normative data for hand grip strength are available from many countries, and in most cases, data are divided into age and gender subgroups [4-7]. Analysis of grip strength by gender shows higher grip by males at all ages, and analysis by age group demonstrates a peak of grip strength in the fourth decade and then a gradual decline in grip strength for both genders [4-7]. This trend is always present even though some studies divide participants by age gender, and then by right and left hand, while a small number of studies divide participants by age gender and then dominant and non-dominant hand (5).

Grip strength is related to and predictive of other health conditions, although the relationship is not stated to be causative [4,8]. Normal hand grip strength is



© 2011 Massy-Westropp et al; licensee BioMed Central Ltd. This is an open access article distributed under the terms of the Creative Commons Attribution License (http://creativecommons.org/licenses/by/2.0), which permits unrestricted use, distribution, and reproduction in any medium, provided the original work is properly cited.

^{*} Correspondence: nicola.massy-westropp@unisa.edu.au

⁺ Contributed equally

¹University of South Australia, School of Health Sciences Adelaide, South Australia SA 5000, Australia

Full list of author information is available at the end of the article

positively related to normal bone mineral density in postmenopausal women, [9] with some researchers suggesting that grip strength be a screening tool for women at risk of osteoporosis [10]. Longitudinal studies suggest that poor grip strength is predictive of increased mortality from cardiovascular disease and from cancer in men, even when factors of muscle mass and body mass index are adjusted for [11,12]. Hand grip strength is negatively associated with physical frailty even when the effects of body mass index (BMI) and arm muscle circumference are removed [13]. Researchers have suggested that the factor related to frailty and disability in later life is the manner in which muscles are used, and this can be measured by hand dynamometry [13].

Disparity exists in the literature over the relationship between hand grip strength and BMI, many researchers claiming a positive relationship between grip strength and BMI in both genders and all ages, while other researchers found no relationship [14-17]. The studies were from different countries, and involved participants of different ages, genders, ethnicities, types of work and access to food. There is one study of hand grip strength in Australian adults [18], but no exploration of the relationship between grip strength and BMI in an Australian population.

The aim of this study was to describe normative data for hand grip strength of an Australian population. Secondary aims were to investigate the relationship between BMI and hand grip strength, and to compare Australian data with international hand grip strength norms.

Method

Prior to the study commencing, approval for the research was obtained from the North West Adelaide Health Service Ethics of Human Research Committee and informed consent was obtained from each participant, conforming to the Helsinki Declaration.

Data were obtained from the North West Adelaide Health Study (NWAHS). In stage one (2000-2003), participants over the age of 18 years were randomly selected using the electronic white pages telephone directory, interviewed and invited to attend a clinic for physical assessment. In stage two (2004-2006), participants were re-contacted, invited to complete telephone interview, complete a self-administered questionnaire and have a clinical assessment. Overall, 3 206 (81% of those recruited) participants returned to the clinic during the second stage (2004-2006) which specifically focused on the collection of information relating to musculoskeletal conditions [19].

Participants were asked if they had ever had pain or aching in their shoulder, arm or hand at rest or when moving, on most days for at least a month and if they had ever had stiffness when getting out of bed in the morning on most days for at least a month as part of the Computer Assisted Telephone Interview. Participants who answered positively to either of these questions were removed from the grip strength analysis. BMI was calculated from height and weight measurements taken at the clinic assessment. Information relating to hand dominance (participants were asked "What is your dominant hand") was also collected as part of the clinic assessment.

Measurement

Grip strength was measured using a Jamar Analogue Hand Dynamometer with participants seated, their elbow by their side and flexed to right angles, and a neutral wrist position, the dynamometer handle position II and provision of support underneath the dynamometer. This position, followed by calculation of the mean of three trials of grip strength for each hand, has been well-documented as reliable [3]. Five assessors were trained in the use of the dynamometer according this protocol and practiced the testing procedure prior to assessments. The participants' hand grip strength data were displayed as left or right regardless of hand dominance.

Participants' BMI was calculated following the measurement of each participant's weight and height.

Instrument

Dynamometers were stored carefully in their custom made cases but if knocked, they were tested and recalibrated by biomedical engineers.

Published hand grip strength norms were sought through Google Scholar, EbscoHost and Medline, as well as searching reference lists of relevant papers. Key words in all combinations were 'hand grip strength, norm*, dynamometer'. Data were accepted for comparison if subjects were screened, measured and their values calculated in the same manner as in this study [3]. Data were not accepted if there was not a representation of many ages, if left and right hands were not presented separately, if different dynamometers were used or if subjects were injured or malnourished.

Statistical Analysis

Participants were included in the analysis if they did not have hand pain, osteoarthritis or rheumatoid arthritis. They were stratified by gender and then by age into ten year subgroups from 20 years until the age of 70 years and over.

Analyses of grip strength were undertaken by age and gender and are presented by left hand or right hand. Mean and standard deviation of grip strength in kilograms were calculated as the range in kilograms for each group was normally distributed. Body Mass Index scores and right hand grip strength for each age group and gender were compared by Pearson r correlation, with a significance level of 0.05.

Results and Discussion

Overall, 3206 men and women aged 20 years and over participated in clinical assessment in Stage 2. Of these, 436 persons were excluded from this analysis due to the presence of arthritis and/or hand pain hand lasting over one month. Ninety-two respondents did not undertake a grip strength test, resulting in a total of 1314 men and 1315 women participants who provided a strength measurement. The participant group was relatively young, with 41.5% under 40 years; and the mean BMI was 28.1 (5.5), with a range of 14.6 to 60.1. The standard deviations for all group means were small, therefore, using this data it is reasonable to predict a (pain-free) individual's grip strength if their age and gender are known.

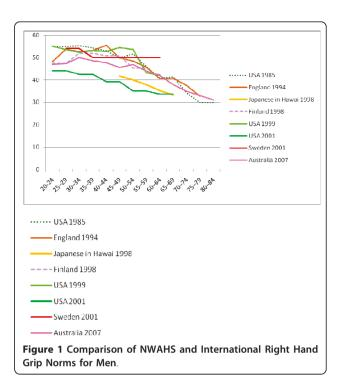
Of the participants 89% were right-handed, 10% were left-handed and 1% did not state their hand dominance. It was not feasible to provide grip strength by dividing participants into gender groups, age groups and then into left and right-handed groups, as the number of left handed participants was only 270 in total. Thus the values for left hand and right hand grip strength, regardless of hand dominance, are presented in Table 1.

A very weak positive relationship was found between higher BMI and right hand grip strength the youngest and oldest adults in the sample. For young adults and those in their fourth, fifth and sixth decade, a higher BMI was inversely related to hand grip strength, (Table 1).

Seven published studies [7,20-25] were accepted for comparison with the current data and eighteen studies were excluded as they used different equipment, measurement position, or they did not divide subjects by age or by which hand was measured. There are considerable differences between the grip data (Figures 1 and 2), even though all participants were screened to exclude those with upper limb conditions. In addition, no studies were included if participants had chronic illness or malnutrition. Possible reasons for the differences are in

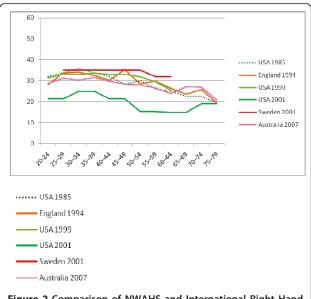
Table 1 Mean and Standard Deviation and Hand GripStrength in kilograms, for men and women, presented inascending age groups

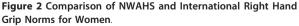
Men				Women			
Age	right	left	BMI	Age	right	left	BMI
20 to 29	47(9.5)	45(8.8)	26.4(5.1)	20 to 29	30(7)	28(6.1)	25.1(5.8)
30 to 39	47(9.7)	47(9.8)	28.3(5.2)	30 to 39	31(6.4)	29(6)	27.3(6.8)
40 to 49	47(9.5)	45(9.3)	28.4(4.6)	40 to 49	29(5.7)	28(5.7)	27.7(7.7)
50 to 59	45(8.4)	43(8.3)	28.7(4.3)	50 to 59	28(6.3)	26(5.7)	29.1(6.4)
60 to 69	40(8.3)	38(8)	28.6(4.4)	60 to 69	24(5.3)	23(5)	28.1(5.1)
70 +	33(7.8)	32(7.5)	27.2(3.9)	70 +	20(5.8)	19(5.5)	27(4.7)



the recruitment locations; for example the lowest *and* highest results were obtained from the USA, but the strongest were recruited in public places [7] and the lowest were recruited from doctor's offices [17].

Past research exploring the relationship between BMI and hand grip strength has provided incongruent findings. Published data suggests that higher BMI in adults under 25 and over 70 years is positively correlated with





higher grip strength, and being overweight (BMI over 25) and obese ranges (BMI over 30), in adults between the age of 25 and 70 is correlated with lower hand grip strength. These trends can be seen in the current study also, but there are no moderate or large correlations. The current study cannot fully investigate the relationship of BMI and strength, as only 27 participants exhibited low BMI. Conversely, published studies set in India [15,16] Africa [17] and Japan [20] could not fully explore the relationship between BMI and hand grip strength because none of the subjects' BMI exceeded 25.

The relationship between BMI and low hand grip strength is further explored in a study that divided participants with low BMI (\leq 18.5) into two health status groups of 'chronically undernourished' and 'underweight' [15]. The chronically undernourished groups have significantly lower hand grip strength than the underweight groups, both being significantly less strong than the 'well nourished' groups of BMI higher than 18.5. Analysis of this subgroup was not feasible in the current study as there were only four men and 27 women with a BMI under 18.5.

Conclusion

This study provides a large sample of normative data for clinical use in hand and upper limb rehabilitation, and possible screening for other health issues. It explores the relationship of grip strength with elevated BMI and found no significant relationships. The study compares the Australian sample with international grip strength norms, finding these population-based norms to be lower than international convenience samples.

Acknowledgements

This study received financial support from a grant from Human Services Research and Innovation Program (large projects) 2000-01, Department of Health, South Australia.

The authors wish to thank the residents of North Western Adelaide for their participation in this study, and the Australian National Health and Medical Research Council for the grant that enabled this study.

Author details

¹University of South Australia, School of Health Sciences Adelaide, South Australia SA 5000, Australia. ²Population Research and Outcome Studies Unit, Department of Health, Adelaide, South Australia, Australia. ³Department of Medicine, University of Adelaide, Adelaide, South Australia SA 5000, Australia. ⁴Department of Kinesiology, University of Connecticut, Storrs, CT 06269, USA. ⁵Rheumatology Unit, The Queen Elizabeth Hospital, 28 Woodville Rd, Woodville South Australia So11, Australia. ⁶The Health Observatory, University of Adelaide, Adelaide, South Australia SA 5000, Australia.

Authors' contributions

NMW formatted the data, and completed the database search for other normative data, made data comparisons with published data and suggested that the grip strength data be made available through publication, all authors agreed.

TG, AT and CH applied for the grant for this study, designed the study methods then TG handled and organized the large data files generated from the study. TG and NMW independently carried out the statistical analyses.

TG, RB and CH independently evaluated the statistical analyses made by NMW and wrote commentary on the manuscript.

Competing interests

The authors declare that they have no competing interests.

Received: 20 October 2010 Accepted: 14 April 2011 Published: 14 April 2011

References

- Mathiowetz M: Comparison of Rolyan and Jamar dynamometers for measuring grip strength. Occ Ther Int 2002, 9:201-209.
- Schmidt N, van der Windt D, Assendelft W, Mourits A, Deville W, de Winter A, Bouter L: Interobserver Reproducibility of the Assessment of Severity of Complaints, Grip Strength, and Pressure Pain Threshold in Patients With Lateral Epicondylitis. Arch Phys Med Rehabil 2002, 83:1145-50.
- Fess EE: Grip strength. In *Clinical assessment recommendations.*. 2 edition. Edited by: Casanova JS. Chicago: American Society of Hand Therapists; 1992:41-45.
- Angst F, Drerup S, Werle S, Herren DB, Simmen BR, Goldhahn J: Prediction of grip and key pinch strength in 978 healthy subjects. BMC Musculoskeletal Disorders 2010, 11:94.
- Bohannon RW, Peolsson A, Massy-Westropp N, Desrosiers J, Bear-Lehman J: Reference values for adult grip strength measured with a Jamar dynamometer: a descriptive meta-analysis. *Physiotherapy* 2006, 92:11-15.
- Bassey EJ, Harries UJ: Normal values for handgrip strength in 920 men and women over 65 years, and longitudinal changes over 4 years in 620 survivors. Clin Sci 1993, 84:331-337.
- Mathiowetz V, Kashman N, Volland G, Weber K, Dowe M, Rogers S: Grip and pinch strength: normative data for adults. Arch Phys Med Rehabil 1985, 66:69-72.
- 8. Bohannon RW: Hand-grip dynamometry predicts future outcomes in aging adults. J Geriatr Phys Ther 2008, **31**:3-10.
- Kärkkäinen M, Rikkonen T, Kröger H, Sirola J, Tuppurainen M, Salovaara K, Arokoski J, Jurvelin J, Honkanen R, Alhava E: Physical tests for patient selection for bone mineral density measurements in postmenopausal women. *Bone* 2009, 44(4):660-665.
- Di Monaco M, Di Monaco R, Manca M, Cavanna A: Handgrip strength is an independent predictor of distal radius bone mineral density in postmenopausal women. *Clin Rheumatol* 2000, **19(6)**:473-476.
- Gale CR, Martyn CN, Cooper C, Sayer AA: Grip strength, body composition, and mortality. Int J Epidemiol 2007, 36(1):228-35.
- Rantanen T, Volpato S, Ferruci L, Heikkinen E, Fried LP, Guralnik JM: Handgrip strength and cause-specific and total mortality in older disabled women: exploring the mechanism. J Am Geriatr Soc 2003, 51(5):636-641.
- 13. Syddall H, Cooper C, Martin F, Briggs B, Saye A: Is grip strength a useful single marker of frailty? *Age and ageing* 2003, **32(6)**:650-6.
- Apovian CM, Frey CM, Wood GC, Rogers JZ, Still CD, Jensen GL: Body mass index and physical function in older women. Obes Res 2002, 10(8):740-747.
- 15. Koley S, Kaur N, Sandhu JS: A Study on Hand Grip Strength in Female Labourers of Jalandhar, Punjab. *India Life Sci* 2009, 1(1):57-62.
- Vaz M, Hunsberger S, Diffey B: Prediction equations for handgrip strength in healthy Indian male and female subjects encompassing a wide age range. Ann Human Biol 2002, 29:131-141.
- 17. Chilima DM, Ismail SJ: Nutrition and handgrip strength of older adults in rural Malawi. *Public Health Nutr* 2001, **4**:11-17.
- Massy-Westropp N, Rankin W, Ahern M, Krishnan J, Hearn TC: Measuring grip strength in normal adults: reference ranges and a comparison of electronic and hydraulic instruments. J Hand Surg 2004, 29A:514-519.
- Grant JF, Chittleborough CR, Taylor AW, Dal Grande E, Wilson DH, Phillips PJ, Adams RJ, Julianne Cheek J, Price K, Gill T, Richard E, Ruffin RE, the North West Adelaide Health Study Team: The North West Adelaide Health Study: detailed methods and baseline segmentation of a cohort for selected chronic diseases. *Epidemiologic Perspectives Innovations* 2006, 3:4.
- Aoyagi K, Ross PD, Nevitt MC, Davis JW, Wasnich RD, Hayashi T, Takemoto T: Comparison of performance-based measures among native Japanese, Japanese-Americans in Hawaii and Caucasian women in the

United States, ages 65 years and over: a cross-sectional study. *BMC Geriatrics* 2001, 1:3.

- 21. Sella GE: The hand grip: gender, dominance and age considerations. *Europa medicophysica* 2001, **37(3)**:161-170.
- Hanten WP, Chen WY, Austin AA, Brooks RE, Carter HC, Law CA, Morgan MK, Sanders DJ, Swan CA, Vanderslice AL: Maximum grip strength in normal subjects from 20 to 64 years of age. *Journal of Hand Therapy* 1999, 12(3):193-200.
- Gilbertson L, Barber-Lomax S: Power and pinch grip strength recorded using the hand held Jamar dynamometer and B+L hydraulic pinch gauge: British normative data for adults. Br J of Occ Ther 1994, 57(12):483-488.
- Rantanen TK, Masaki KD, Foley DG, Izmirlian GL, White L, Guralnik JM: Grip strength changes over 27 yr in Japanese-American men. J Appl Physiol 1998, 85:2047-2053.
- 25. Peolsson A, Hedlund R, Öberg B: Intra- and inter-tester reliability and reference values for hand strength. J Rehabil Med 2001, 33(1):36-41.

doi:10.1186/1756-0500-4-127

Cite this article as: Massy-Westropp *et al.*: Hand Grip Strength: age and gender stratified normative data in a population-based study. *BMC Research Notes* 2011 4:127.

Submit your next manuscript to BioMed Central and take full advantage of:

- Convenient online submission
- Thorough peer review
- No space constraints or color figure charges
- Immediate publication on acceptance
- Inclusion in PubMed, CAS, Scopus and Google Scholar
- Research which is freely available for redistribution

BioMed Central

Submit your manuscript at www.biomedcentral.com/submit